PDPCA

P-Series Dual-Zone DeviceNet™ Pressure Controller



The P-Series Dual-Zone Pressure Controller (PDPCA) is a highly integrated closed-loop pressure control subsystem. It consists of an inlet pneumatic shut-off valve, two independent channels of pressure control with mass flow metering, and a vacuum outlet. The pressure control channels consist of two P-Series pressure controllers (PPCMA). Each PPCMA provides both pressure control and flow metering.

The PDPCA has been designed to reduce the overall cost of ownership of pressure control subsystems for backside wafer cooling, specifically for the latest two-zone electrostatic chucks (Figure 1).

As shown in Figure 2, the PDPCA consists of four sections – an inlet subassembly, two PPCMA pressure control

channels and an outlet subassembly. Pressurized gas (typically helium) is provided in the inlet subassembly. A pneumatic valve is then opened and the gas flow is split to two pressure control channels.

In the pressure control section, the PPCMA utilize MKS Baratron® capacitance manometers to measure pressure for each of the two zones. These pressures are compared to the pressure set points and an appropriate signal adjusts the position of the solenoid control valve to bring actual pressures into agreement with the set points. At the same time, mass flow is monitored on each channel by MKS mass flow meters calibrated for helium, which is the typical gas used for backside wafer cooling.

Product Features

- Complete backside wafer cooling subsystem in a compact package
- Two independent channels of pressure control, each with mass flow metering
- With single package integration, size and complexity are reduced greatly
- Can be used in any application requiring independent pressure control and mass flow metering to two distinct volumes
- Tunable response for fast time to set point without pressure overshoot
- Control stability of ±0.1% of set point



Key Benefits

- Available with DeviceNet[™] communications
- Less plumbing and cabling required
- Pressure measurement accuracy of ±0.5% of set point

Description

Downstream of the pressure control section, the outlet subassembly directs flow to the electrostatic chuck and provides a controlled "bleed" to vacuum through fixed orifices.

The purpose of the bleed is to insure that the pressure control system is not "dead-ended". Since leak past the wafer is typically very low, the controlled bleed provides additional pressure relief for faster response to set point.

The controlled bleed is done using a fixed orifice based on device outlet pressure of <1 Torr. There is a choice of two orifice sizes for the controlled bleed. One is for a nominal flow of 13.5 sccm helium at a 14 Torr set point while the other is a nominal flow of 3.5 sccm of helium at a 9 Torr set point.

Communication and Control

The digital PDPCA features digital control electronics that are DeviceNet compliant communications.

To optimize pressure control performance, users may adjust gain, integral and differential (P, I, D) constants for each channel using the DeviceNet communications protocol. Control parameter adjustment may be required depending on system volume and pressure set points.

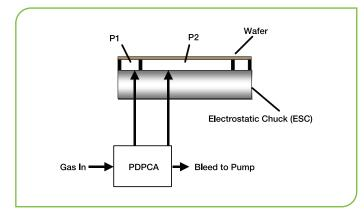


Figure 1 — Two Zone Backside Wafer Cooling

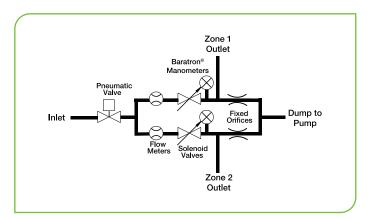


Figure 2 — PDPCA Functional Schematic



Specifications

Performance		
Accuracy Pressure Control Accuracy Pressure Transducer Mass Flow Meter	 ±1.0% set point¹ ±0.5% Reading ±1.0% Full Scale² 	
Leak Integrity Internal to External Through Closed Control Valve	 <10⁻⁹ scc/sec He <1% Full Scale 	
Pressure Control Range Stability at Set Point Control Time to Set Point ³	 10-100% Full Scale <0.1% set point <2.0 seconds, typical - dependent on system configuration and control settings 	
Temperature Coefficient Zero Span	Pressure Flow • <0.02% Full Scale/°C	
Warm Up Time	1 hour	
Mechanical		
Maximum Inlet Pressure	45 psia⁴	
Dimensions (L x W x H)	 10.46 in (incl. fittings) x 3.36 in x 5.35 in 26.56 cm (incl. fittings) x 8.53 cm x 13.59 cm 	
Fittings	Swagelok® 4 VCR® male compatible	
Overpressure Limit	45 psia or 200% Full Scale, whichever is greater	
Full Scale Range Pressure Flow	20, 50, or 100 Torr20, 50 or 100 sccm	
Pressure Transducer	Absolute pressure capacitance manometer	
Surface Finish	Ra <10 µinches, electropolished	
Weight	10.5 lbs. (4.8 Kg)	
Wetted Materials	316L Stainless Steel, Inconel®, Nickel, Elgiloy®, Viton®	
Electrical	DeviceNet™	
Input Power Required	+11 to 25 VDC (<4 watts), each channel	
Connector	M8, 5 pin micro connector (Power and Communications), each channel	
Data Rate Switch/Selection	4 positions: 125, 250, 500K (Default), Programmable over network.	
Comm. Rate(s)	125 Kbps, 250 Kbps and 500 Kbps	
Mac ID Switches/Addresses	2 switches, 10 positions: 0,0 to 6,3. 1 to 254	
Network Size	Up to 64 nodes	
Visual Indicators	LED Network (green/red)LED Module (green/red)	
Compliance	CE	
Environmental		
Ambient Operating Temperature Range	15° to 50°C (59° to 122°F)	
Ctown Town and the Bound	-20° to 80°C (-4° to 176°F)	
Storage Temperature Range	0 to 95% Relative Humidity, non-condensing	

 $^{^{\}scriptscriptstyle 1}$ Includes controller error, linearity, hysteresis and repeatability.

 $^{^{2}\,}$ Includes linearity, hysteresis and repeatability.

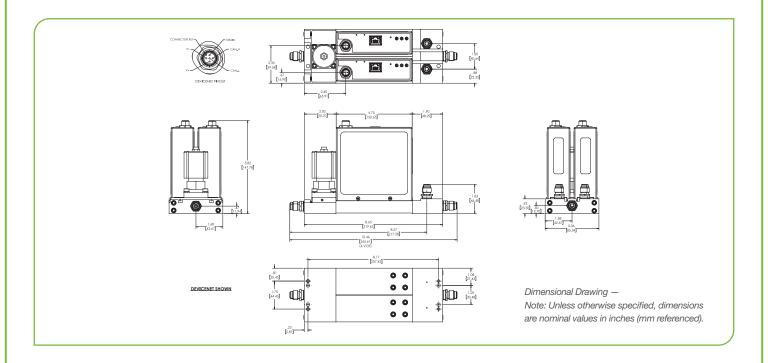
 $^{^{\}rm 3}$ Control tuning required for optimum performance.

⁴ Consistent with the overpressure limit of the transducer.



Ordering Information

Contact MKS Applications Engineering for ordering code.	Code
Model	
P Series Dual-Zone Pressure Controller	PDPCA
Full Scale Pressure Range	
20 Torr 50 Torr 100 Torr	21T 51T 12T
Full Scale Flow Rate (He equivalent)	
20 sccm 50 sccm 100 sccm	21C 51C 12C
Unit Configuration	
DeviceNet	6
Firmware	
DeviceNet Firmware	10





PDPCA DeviceNet - 05/24 ©2023-2024 MKS Instruments, Inc. Specifications are subject to change without notice. MKS products provided subject to the US Export Regulations. Export, re-export, diversion or transfer contrary to US law (and local country law) is prohibited. Some Baratron® capacitance manometer products may not be exported or re-exported to many countries without both US and local government export licenses under ECCN 2B230. US Patent No 5461913. Baratron® is a registered trademark of MKS Instruments, Inc. or a subsidiary of MKS Instruments, Inc. All other trademarks cited herein are the property of their respective owners.