## **DELTA™ III DeviceNet™**

DLT3B - 3 Zone Flow Ratio Controller Enabling Process Optimization for Critical Deposition and Etch Processes



The DELTA™ III Flow Ratio Controller is a critical process control instrument in the MKS line of digital control, webenabled products providing the latest in gas flow ratio measurement and control technology necessary to meet the demands of multi-channel flow distribution.

The DELTA III mass flow ratio controller divides and controls mixed process gas flows to either multiple chambers or zones within a process chamber at ratios specified by the user to maximize process uniformity and repeatability. The DELTA III flow ratio controller with its improved performance and more compact design is

the second generation of MKS industry leading DELTA controllers enabling process gas flow ratio control.

Widely used in a variety of flow splitting applications such as etch, strip, and CVD, the DELTA III provides the user with the ability to distribute gas or gas mixtures to three different zones in a process chamber. Send the DELTA III a gas – or any mixture – and a ratio set point and the DELTA III will split the gas into three separate output channels automatically and precisely.

## **Product Features**

- Host control tuning without the need for manual intervention to change or adjust components and the additional capability to adjust flow between process steps
- Control flow proportion independent of the process gas mix based on N<sub>2</sub> equivalent flow of the gas
- Increases tool uptime through reduction of "No Problem Found": product replacements
  - Included embedded diagnostics and software allowing users to check functionality without removing the controller
  - E-diagnostics through embedded Ethernet interface allows monitoring performance parameters during operation



## **Key Benefits**

- Accurately and repeatably control flow ratio providing for better process optimization
- Digital control loop provides rapid response to channel set point independent of the gas mix
- Uses standard web browser no special software required

Protected under the following U.S. patent: US07673645B2 International Patents and Patents pending.

Maintaining or improving critical etch and CVD process uniformity continues to be a critical need of the semiconductor process industry as line-widths continue to shrink. The ability to control process uniformity over increasing panel size for both the solar and flat panel industries is also critical. The DELTA III, three channel ratio controller provides a needed "knob" to tune process gas flows over the substrate surface or gas dispersion head to help achieve these uniformities. The DELTA III ratio controller provides closed loop control over the flow proportion that is not available with typical metering valve or flow orifice setups that have often been used. The DELTA ratio controllers provide the added advantage of tuning the process from the tool controller as opposed to manual valve adjustment necessary with metering valve and manual changeout which is impractical with fixed flow orifices.

The DELTA III has a wide dynamic ratio control range and fast development of chamber flow while being adaptive to different tool and process conditions. MKS has developed a unique patent pending ratio control logic enabling rapid ratio and flow response times. This control logic enables the total input flow to be split with channel flows ranging from 2 to 100% of the channel Full Scale for measurement and control purposes. The total of all channel flows shall be split in such a way that their sum equals 100%. For example the flows may be split to 20, 30 and 50% of total flow input going to channels Q1, Q2, and Q3, respectively. The dynamic control also allows for individual channels to be given 0% set points which closes the valve, effectively closing off flow to this output. All this in a more compact package with the additional features of web enabled setup and diagnostics.

The DELTA's diagnostic feature allows the user to check the DELTA's performance in-situ, lowering costs through reduced removal of No Problem Found devices. This feature is enabled through a web browser utility accessed through the device's Ethernet port. This utility uses a standard web browser and requires no special software. The diagnostic input includes the ability to control the device locally, operate the device, open and close valves along with collecting and saving data for later analysis.

Protected under one or more of the following U.S. patents: No. 6,418,954, No. 6,766,260, No. 7,007,007, No 7621290, No. 7673645 or International Patents and Patents pending.

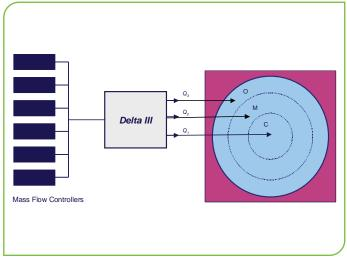


Figure 1
The above schematic shows how the DELTA III Flow Ratio Controller can be used to control flow to three zones (Center (C), Middle (M) & Outer (O) within a chamber to optimize process uniformity.

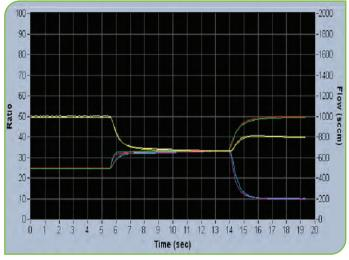


Figure 2
The DELTA III ratio controller provides control for three channels of flow.
Above the device starts with flows of 25, 25 and 50% in channels Q1, Q2, and Q3, respectively. The flow then transitions to 33.3% in each channel followed by a transition to 10, 50 and 40% in each channel, respectively.



Performance		
Full Scale Ranges (each channel nitrogen equivalent - Q)	500, 1000, 2000, 3000, 5000 and 10000 sccm	
Percentage Accuracy (includes non-linearity, hysteresis, and non-repeatability)	±2% set point (for flow ≥10% of channel Full Scale)	
Input Ratio Range	0, 2 to 100% of total flow within flow channel control range	
Channel Flow Control Range	0, 5 to 100% Full Scale	
Percentage Repeatability	±0.3% of set point	
Resolution	0.02% of channel Full Scale	
Maximum Operating Outlet Pressure	200 Torr at maximum flow rate through all channels	
Maximum Allowable Outlet Pressure Differential (highest to lowest pressure channel)	50 Torr with the same percentage flow through all channels	
Normal Operating Pressure Differential	<150 Torr @ 3K split 33.3%; Except, <450 Torr for 10K/10K	
Percentage Settling Time	<3 seconds (typical dependent on downstream conductance matching)	
Maximum Inlet Pressure	150 psig (non-operational)	
Temperature Coefficients Zero Span	<ul> <li>&lt;0.05% Full Scale/°C (500 ppm)</li> <li>&lt;0.08% of Reading/°C (800 ppm)</li> </ul>	
Warmup Time	60 minutes	
Normal Operating Temperature	10 to 60°C	
Storage Temperature	-20 to 65°C	
Storage Humidity	0 to 95% relative humidity, non-condensing	
Temperature Accuracy	+2°C	
Temperature Resolution	0.1°C	
Compliance	CE (an overall metal braided, shielded able, properly grounded at both ends, is required during use).	
Mechanical		
Fittings Inlet Outlet	<ul> <li>Swagelok® 4 VCR®</li> <li>Male (non-rotatable)</li> <li>Male (non-rotatable)</li> </ul>	
Leak Integrity External (scc/sec He) Through Closed Valve	<ul> <li>&lt;1x10<sup>-10</sup></li> <li>&lt;2% of Channel Full Scale at 500 Torr differential to &lt;10 Torr</li> </ul>	
Wetted Materials	316 S.S. VAR (equivalent to 316 S.S. SCQ for semiconductor quality); 316 S.S., Inconel®, KM-45, PTFE, Hastelloy®	
Surface Finish	5 microinch average Ra	
Weight	7.27 lbs (3300 g)	
Electrical	Digital I/O	
Connector	5 pin microconnector (DeviceNet <sup>™</sup> )	
Input Voltage	11-25 VDC	
Power Consumption	<15 Watts	
Set Point and Output Signals	Digital	

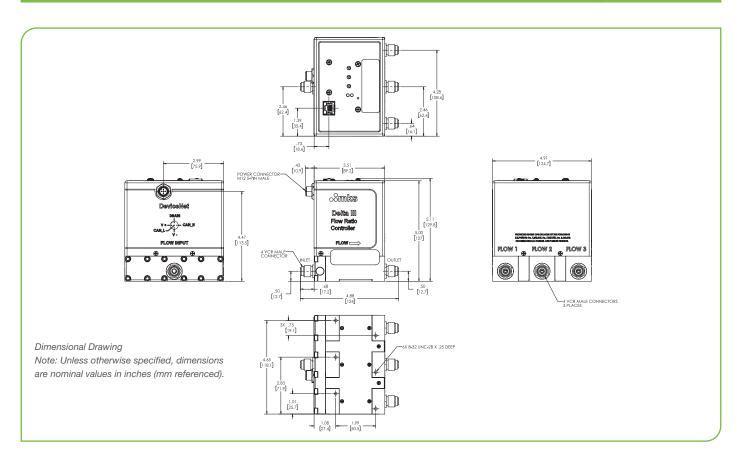
The MKS DELTA III Flow Ratio Controller shall not be used with any gas mixture which will react with each other as gas reactions are likely to affect the device flow measurements and may damage the device.

The MKS DELTA III Flow Ratio Controller uses thermal sensors which add heat energy to the gas (and gas mixture) which may cause the gas to decompose and a mixture to react. Please consult MKS Applications Engineering if this is a concern for the intended application of the device.

For channels with "0%" set points, a downstream shut-off valve is required to assure no flow through the channel.



Ordering Code: DLT3B0BBB6R20	Code	Configuration
Model		
DELTA III 3-Channel Flow Ratio Controller	DLT3B0	DLT3B0
Channel Full Scale Flow Ranges		
500 sccm 1000 sccm 2000 sccm 3000 sccm 5000 sccm 10000 sccm All channels must be the same and are № equivalent.	AAA BBB CCC DDD EEE FFF	BBB
Interface Electronics		
DeviceNet	6	6
Fittings		
4 VCR male, non-rotatable on inlet and outlet	R	R
Firmware		
Firmware Revision	20	20





DELTA III DeviceNet - 04/24 ©2023-2024 MKS Instruments, Inc. Specifications are subject to change without notice. MKS products provided subject to the US Export Regulations. Export, re-export, diversion or transfer contrary to US law (and local country law) is prohibited. DELTA $^{\text{\tiny M}}$  is a trademark of MKS Instruments, Inc. or a subsidiary of MKS Instruments, Inc. All other trademarks cited herein are the property of their respective owners.