## **DELTA™ II Analog**

DLT2B - 2 Zone Flow Ratio Controller

**Enabling Process Optimization for Critical Deposition and Etch Processes** 



The DELTA™ II Flow Ratio Controller is a critical process control instrument in the MKS line of digital control, webenabled products providing the latest in gas flow ratio measurement and control technology necessary to meet the demands of multi-channel flow distribution.

The DELTA II mass flow ratio controller divides and controls mixed process gas flows to either multiple chambers or zones within a process chamber at ratios specified by the user to maximize process uniformity and repeatability. The DELTA II flow ratio controller with

its improved performance and more compact design is the second generation of MKS industry leading DELTA controllers enabling process gas flow ratio control.

Widely used in a variety of flow splitting applications such as etch, strip, and CVD, the DELTA II provides the user with the ability to distribute gas or gas mixtures to two different zones in a process chamber. Send the DELTA II a gas – or any mixture – and a ratio set point and the DELTA II will split the gas into two separate output channels automatically and precisely.

## **Product Features**

- Wider dynamic ratio control range and faster gas flow response resulting in shorter process cycle time and increased throughput
- Embedded e-diagnostics increases tool uptime through reduction of "No Problem Found" product replacements
  - Ability to check functionality without removing the controller
  - Allows monitoring of performance parameters during operation
- Straightforward configuration and diagnostics through Ethernet interface
  - Includes remote PC application
- Fewer components than dual MFC arrangements reducing critical I/O costs



## **Key Benefits**

- Accurately and repeatably control flow ratio providing for better process optimization
- Digital control loop provides rapid response to channel set point independent of the gas mix
- Uses standard web browser no special software required

Protected under one or more of the following U.S. patents: No. 6,418,954, No. 6,766,260, No. 7,007,007, US07621290B2 or International Patents and Patents pending.

Throughput and process control have always been critical to the semiconductor device manufacturer. With the advent of 300 mm wafers and dual process chambers, new methods of control gas flow distribution have become increasingly needed. 300 mm wafer processing often requires tunable control of gas distribution across the wafer to provide better process uniformity. Dual process chambers require proper gas distribution for chamber matching from single source gas panels.

The DELTA II flow ratio controller is the second generation of MKS DELTA controllers enabling process gas flow ratio control. The DELTA II has a wider dynamic ratio control range and faster development of chamber flow while being more adaptive to different tool and process conditions. MKS has developed a unique patent pending ratio control algorithm enabling ratio and flow response times of less than two (2) seconds (See Figure 1). This control algorithm also enables a twenty to one ratio control range, more than double its industry leading predecessor. The DELTA II maintains tight ratio control while input flow is changed (See Figure 2). All this in a more compact package with the additional features of web enabled setup and diagnostics.

The DELTA II's diagnostic feature allows the user to check the DELTA's performance in-situ, lowering costs through reduced removal of "No Problem Found" devices. This feature is enabled through a web browser utility accessed through the device's Ethernet port. This utility uses a standard web browser – no special software is required.

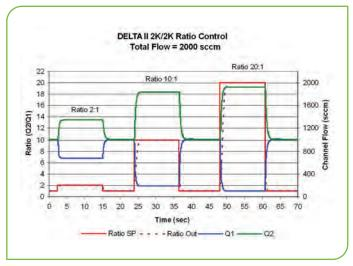


Figure 1 — Ratio Response
The DELTA II ratio controller has a dynamic ratio range of up to 20:1 with ratio response times under 2 seconds.

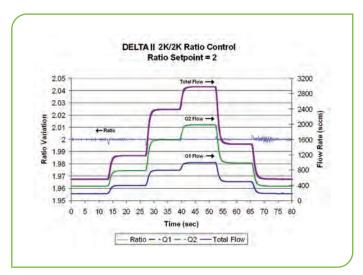


Figure 2 — Flow Response
The DELTA II ratio controller maintains ratio while input flow is changed.

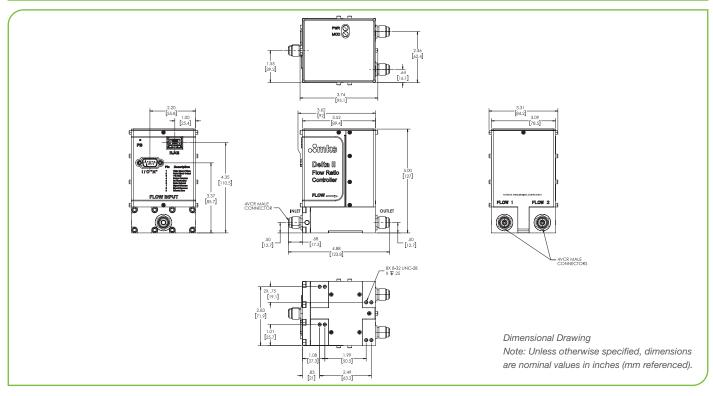


Performance		
Full Scale Ranges (N₂ equivalent)	500/500 sccm; 1000/1000 sccm; 2000/2000 sccm; 3000/3000 sccm; 5000/5000 sccm 10000/10000 sccm	
Maximum Operating Outlet Pressure¹	200 Torr	
Maximum Allowable Outlet Pressure Differential	50 Torr (between $Q_1$ and $Q_2$ )	
Normal Operating Pressure Differential (N₂)	<150 Torr (<450 Torr for 10000/10000)	
Proof Pressure	1000 psig	
Burst Pressure	1500 psig	
Input Flow Range (№ equivalent)	5 to 100% of each channel Full Scale rating	
Ratio Control Range	1:1 to 20:1 and 20:1 to 1:1	
Ratio Accuracy (includes non-linearity, hysteresis, and non-repeatability)	±2% of ratio set point	
Ratio Repeatability	0.3% of ratio set point	
Resolution	0.02% of channel Full Scale	
Temperature Coefficient (per channel) Zero Span	<ul><li>0.05% Full Scale/°C</li><li>0.08% Reading/°C</li></ul>	
Ratio Settling Time	<2 seconds	
Warm-Up Time	30 minutes	
Normal Ambient Operating Temperature	10 to 60°C	
Storage Temperature	-20 to 65°C	
Storage Humidity	0 to 95% relative humidity, non-condensing	
Temperature Accuracy	±2°C	
Temperature Resolution	0.1°C	
Mechanical		
Fittings Inlet Outlet	<ul> <li>Swagelok® 4 VCR®</li> <li>Male (non-rotatable)</li> <li>Male (non-rotatable)</li> </ul>	
Leak Integrity External (scc/sec He) Through Closed Valve	<ul> <li>&lt;1x10<sup>-10</sup></li> <li>&lt;2% of Channel Full Scale at 400 Torr differential</li> </ul>	
Wetted Materials	316 S.S. VAR (equivalent to 316 S.S. SCQ for semiconductor quality); 316 S.S., Inconel®, KM-45, PTFE, Hastelloy®	
Surface Finish	5 microinch average Ra	
Weight	Less than 5 lbs. (2.3 kg)	
Electrical	Analog	
Connector	9 pin D male	
Input Voltage	+15 to 24 VDC ±5%	
Power Consumption	<9 Watts	
Set Point and Output Signals	0 to 5 VDC or 0 to 10 VDC	

<sup>&</sup>lt;sup>1</sup> The Delta II will operate with outlet pressures above 200 Torr. For device performance at higher pressures, consult factory.



Ordering Code: DLT2B0231A1R111	Code	Configuration
Model		
DELTA II Flow Ratio Controller	DLT2B0	DLT2B0
Channel Full Scale Flow Ranges (Flow 2/Flow 1)		
500/500 1000/1000 2000/2000 3000/3000 5000/5000 10000/10000	52 13 23 33 53 14	23
Ratio (Flow 2: Flow 1)		
1:1	1	1
Connector		
Analog - 9-pin Type "D" (MKS pinout)	А	А
Control I/O		
0 to 5 VDC (analog devices) 0 to 10 VDC (analog devices)	1 2	1
Control Type		
Ratio Percentage	R P	R
Control Channel		
Q <sub>1</sub> Control: Q1/Q2 (Ratio) Q1/(Q2 + Q1) (Percentage) Q <sub>2</sub> Control: Q2/Q1 (Ratio) Q2/(Q2 + Q1) (Percentage)	1 2	1
Firmware		
Firmware Revision (Unless otherwise specified, MKS will ship firmware revision current to date).	11	11





DELTA II Analog - 04/24 @2023-2024 MKS Instruments, Inc. Specifications are subject to change without notice. MKS products provided subject to the US Export Regulations. Export, re-export, diversion or transfer contrary to US law (and local country law) is prohibited. DELTA $^{\text{\tiny M}}$  is a trademark of MKS Instruments, Inc. or a subsidiary of MKS Instruments, Inc. All other trademarks cited herein are the property of their respective owners.